
Burner Collection



24" Burner




Black

Included Accessories

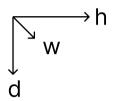






Burner Collection 24" Burner





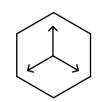












| Dimensions | Fuel | Heats on Average | Fuel | Thermal Output | Approx. | Minimum Room |
|-------------------------------------|----------|------------------------|----------------|------------------------|-----------|-------------------|
| H x W x D mm/in | Capacity | (indoors) | Consumption | Net (MAX) | Burn Time | Size (per burner) |
| 114 × 630 × 216 4.5 × 24.8 × 8.5 | 7.0L | Over 79m² [850 ft²] | 0.64L per hour | 21,500 BTU/h 6.3 Kw | 11 hours | 150 sq. ft. |

2010 Winner Outdoor Hearth Products **Awards** Vesta Awards

Application Indoor & Outdoor

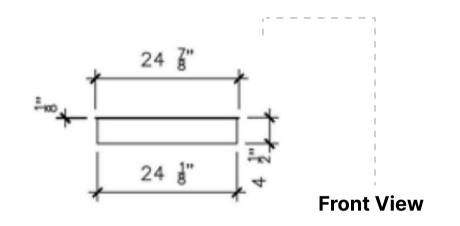
Burner Colour



Stainless Steel



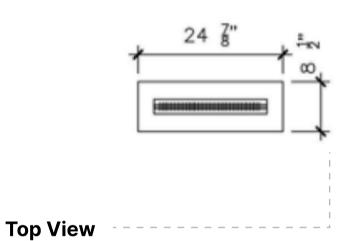
Black



Materials Grade 304 Stainless Steel Construction

Approx. Weight 8 lbs

Fuel Type Bio Ethanol Fuel



Inserting within a firebox setting:

The Bio Flame 24" BURNER can only be fitted into a non-combustible firebox that has minimum clearances of 35"W x 20"H x 14"D.

Custom made fireboxes must:

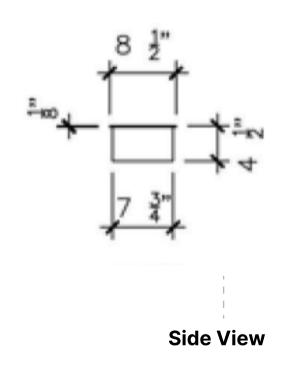
- Be made our of a non-combustible material such as stainless steel *When recessing the tray into a non-combustible base with no firebox,
- the overhead clearance required is 60"MIN. to the nearest combustible*



Global Compliance All burners are UL Listed in accordance with ANSI/ UL1370 in the USA and comply with the ACCC Safety Mandate for Australia.



Lifetime Warranty



FOR MORE INFORMATION PLEASE REFERENCE THE CLEARANCE & INSTALLATION MANUAL

*Dimensions may vary by 2% (plus or minus) due to material attributes. Template not provided. The Bio Flame recommends using the actual fireplace or burner model when making final cut out

