
Grate Kit Collection 24" Grate Kit





Included Accessories

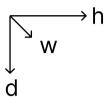






Grate Kit Collection 24" Grate Kit





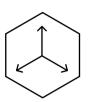












Dimensions	Fuel	Heats on Average	Fuel	Thermal Output	Approx.	Minimum Room
H x W x D mm/in	Capacity	(indoors)	Consumption	Net (MAX)	Burn Time	Size (per burner)
160 × 755 × 400 6.3 × 29.7 × 15.7	7.0L	Over 79m² [850 ft²]	0.64L per hour	21,500 BTU/h 6.3 Kw	11 hours	150 sq. ft.

Awards

2010 Winner Outdoor Hearth Products

Vesta Awards

Application

Indoor & Outdoor

120 4.72.

Materials

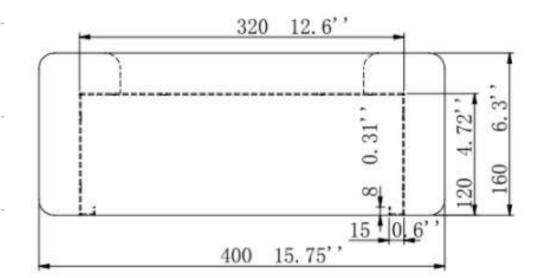
304 Stainless Steel Construction

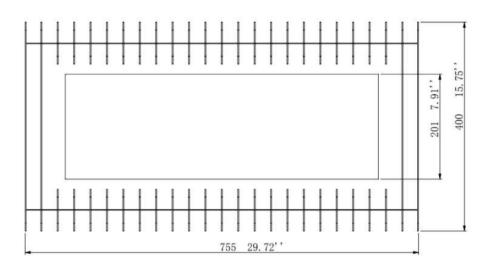
Approx. Weight

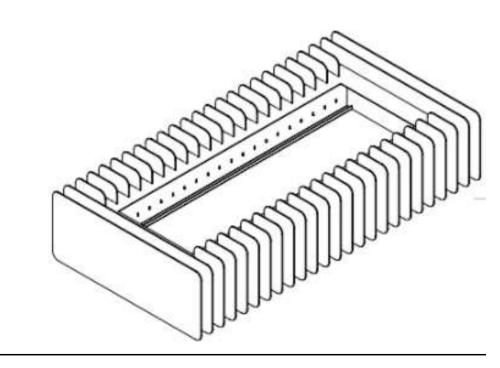
26 lbs

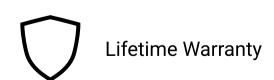
Fuel Type

Bio Ethanol Fuel









FOR MORE INFORMATION PLEASE REFERENCE THE CLEARANCE & INSTALLATION MANUAL

*Dimensions may vary by 2% (plus or minus) due to material attributes. Template not provided. The Bio Flame recommends using the actual fireplace or burner model when making final cut out

