
# Smart Burner Collection



30" RC Smart Burner



Black


### **Included Accessories**

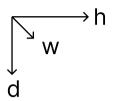






## Smart Burner Collection 30" RC Smart Burner

















Dimensions H x W x D mm/in	Fuel Capacity	Heats on Average (indoors)	Fuel Consumption	Thermal Output Net (MAX)	Approx. Burn Time	Minimum Room Size (per burner)
168 × 762 × 193 6.6 × 30 × 7.6	5.4L	Over 73m² [785 ft²]	0.64L per hour	8,840 BTU - 20,600 BTU (6.0 kW.h)	8.5 hours	150 sq. ft.

Awards 2010 Winner Outdoor Hearth Products Vesta Awards

Application Indoor & Outdoor

Application mason a cataoo

**Burner Colour** 



Stainless Steel



Black

**Materials** 

304 Stainless Steel Construction

Insulated Bottom Tray

Remote Info

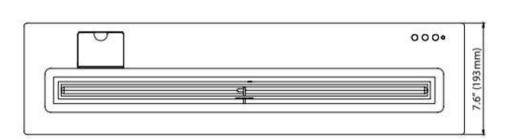
– 6 Adjustable Heat Settings

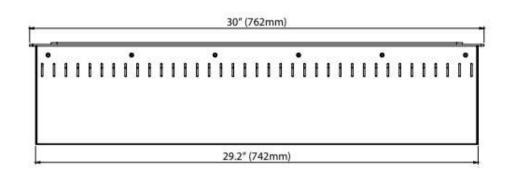
Safety Sensors

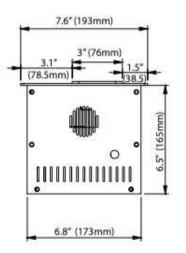
WiFi Control Smartphone AppAutomatic Fuel Refill System

**Fuel Type** 

Bio Ethanol Fuel

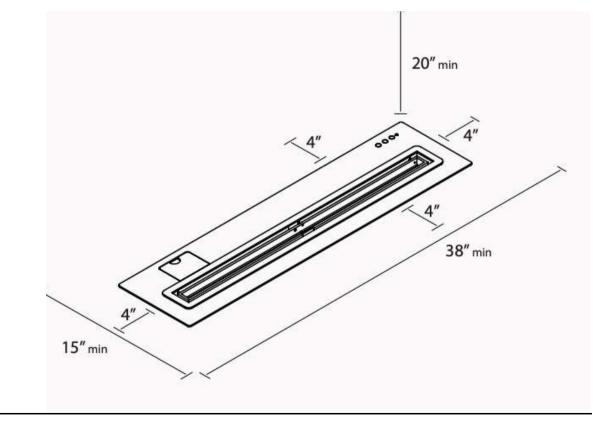


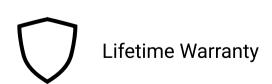




### Inserting within a firebox setting:

The Bio Flame 30" RC BURNER can only be fitted into a non-combustible firebox that has minimum clearances of  $38"W \times 20"H \times 15"D$ 





#### FOR MORE INFORMATION PLEASE REFERENCE THE CLEARANCE & INSTALLATION MANUAL

\*Dimensions may vary by 2% (plus or minus) due to material attributes. Template not provided. The Bio Flame recommends using the actual fireplace or burner model when making final cut out

