Firebox Collection 38" Firebox DS







Included Accessories

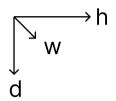






Firebox Collection 38" Firebox DS





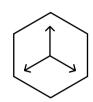












Dimensions	Fuel	Heats on Average	Fuel	Thermal Output	Approx.	Minimum Room
H x W x D mm/in	Capacity	(indoors)	Consumption	Net (MAX)	Burn Time	Size (per burner)
572 × 980 × 340 22.5 × 38.6 × 12.75	2.5L	Over 69m² [742 ft²]	0.89L per hour	17,000 BTU/h 5.0 Kw	2.8 hours	150 sq. ft.

Awards

2010 Winner Outdoor Hearth Products Vesta Awards

Application

Indoor & Outdoor

Burner Colour



Stainless Steel



Black

Materials

Brushed Stainless Steel Internal Frame

8mm Tempered Glass

Burner Size

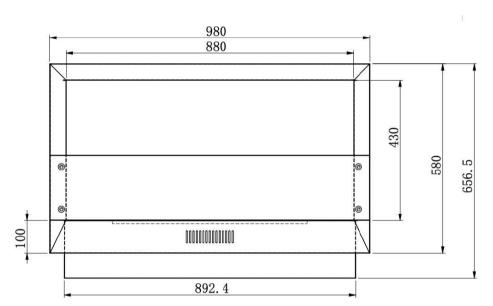
16" Burner

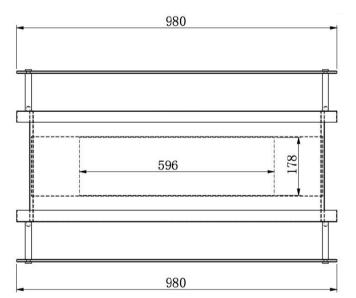
Fuel Type

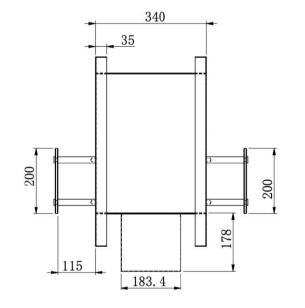
Bio Ethanol Fuel

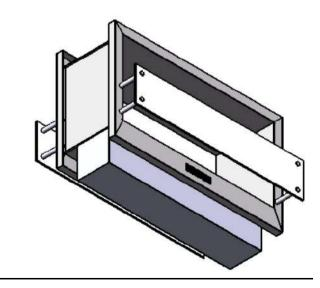
Other

- Double Walled Design
- Fully Insulated
- 304 Stainless Steel Firebox Construction











FOR MORE INFORMATION PLEASE REFERENCE THE CLEARANCE & INSTALLATION MANUAL

*Dimensions may vary by 2% (plus or minus) due to material attributes. Template not provided. The Bio Flame recommends using the actual fireplace or burner model when making final cut out

