
### Burner Con Con Division



60" Burner



**Black** 



### **Included Accessories**

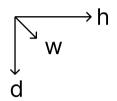






## Burner Collection 60" Burner





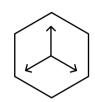












Dimensions	Fuel	Heats on Average	Fuel	Thermal Output	Approx.	Minimum Room
H x W x D mm/in	Capacity	(indoors)	Consumption	Net (MAX)	Burn Time	Size (per burner)
115 × 1524 × 193 4.5 × 60.0 × 7.6	18L	Over 158m² [1,640 ft²]	1.80L per hour	43,000 BTU/h 12.6 Kw	10 hours	400 sq. ft.

### **Awards**

2010 Winner Outdoor Hearth Products

Vesta Awards

Application Indoor & Outdoor

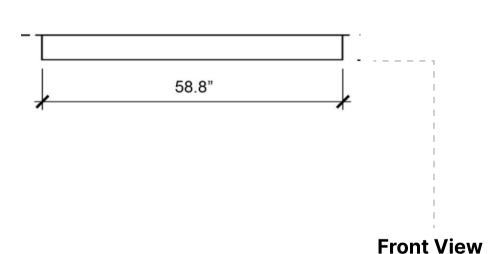
**Burner Colour** 



Stainless Steel



Black



**Materials** 

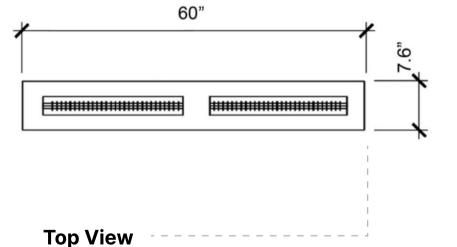
Grade 304 Stainless Steel Construction

**Approx. Weight** 

66 lbs

**Fuel Type** 

Bio Ethanol Fuel



### Inserting within a firebox setting:

The Bio Flame 60" BURNER can only be fitted into a non-combustible firebox that has minimum clearances of 68"W x 24"H x 16"D.

### **Custom made fireboxes must:**

- Be made our of a non-combustible material such as stainless steel \*When recessing the tray into a non-combustible base with no firebox,
- the overhead clearance required is 60"MIN. to the nearest combustible\*



Global Compliance All burners are UL Listed in accordance with ANSI/ UL1370 in the USA and comply with the ACCC Safety Mandate for Australia.



Lifetime Warranty

# 7.6" 7.6" 6.5" Side View

### FOR MORE INFORMATION PLEASE REFERENCE THE CLEARANCE & INSTALLATION MANUAL

\*Dimensions may vary by 2% (plus or minus) due to material attributes. Template not provided. The Bio Flame recommends using the actual fireplace or burner model when making final cut out

