Smart Burner Collection 60" RC Smart Burner





Black

Included Accessories

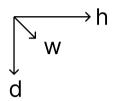






Smart Burner Collection 60" RC Smart Burner

















Dimensions H x W x D mm/in	Fuel Capacity	Heats on Average (indoors)	Fuel Consumption	Thermal Output Net (MAX)	Approx. Burn Time	Minimum Room Size (per burner)
168 × 1524 × 193 6.6 × 60 × 7.6	14.4L	Over 115m² [1240 ft²]	1.03L per hour	18,000 BTU - 40,800 BTU (12.0 kW.h)	14 hours	400 sq. ft.

Awards

2010 Winner Outdoor Hearth Products

Vesta Awards

Application

Indoor & Outdoor





Burner Colour



Stainless Steel



Black

Materials

304 Stainless Steel Construction

Insulated Bottom Tray

Remote Info

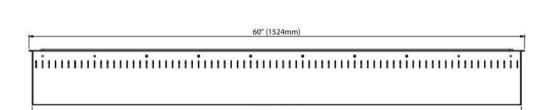
6 Adjustable Heat Settings

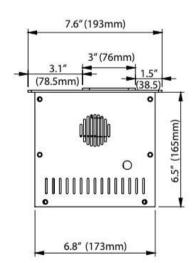
Safety Sensors

WiFi Control Smartphone AppAutomatic Fuel Refill System

Fuel Type

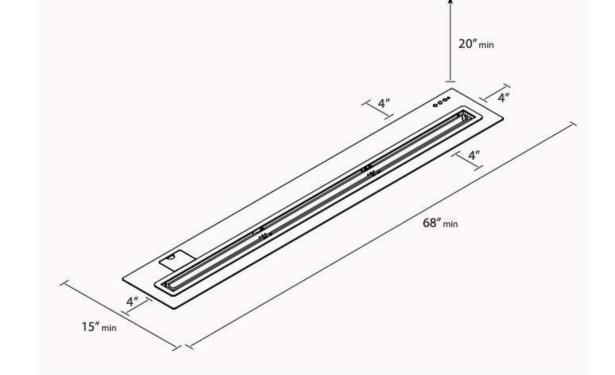
Bio Ethanol Fuel

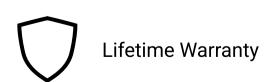




Inserting within a firebox setting:

The Bio Flame 60" RC BURNER can only be fitted into a non-combustible firebox that has minimum clearances of $68"W \times 20"H \times 15"D$





FOR MORE INFORMATION PLEASE REFERENCE THE CLEARANCE & INSTALLATION MANUAL

*Dimensions may vary by 2% (plus or minus) due to material attributes. Template not provided. The Bio Flame recommends using the actual fireplace or burner model when making final cut out

