
## Firebox Collection 72" Firebox DS








## **Included Accessories**

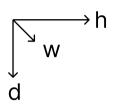






## Firebox Collection 72" Firebox DS













26.5"





Dimensions	Fuel	Heats on Average	Fuel	Thermal Output	Approx.	Minimum Room
H x W x D mm/in	Capacity	(indoors)	Consumption	Net (MAX)	Burn Time	Size (per burner)
672 × 1524 × 381 26.5 × 60.0 × 15.0	14.5L	Over 107m² [1,152 ft²]	1.41L per hour	33,500 BTU/h 9.8 Kw	10.3 hours	250 sq. ft.

**Awards** 

2010 Winner Outdoor Hearth Products

Vesta Awards

**Application** 

**Indoor & Outdoor** 

**Burner Colour** 



Stainless Steel



Black

**Materials** 

Brushed Stainless Steel Internal Frame

8mm Tempered Glass

**Burner Size** 

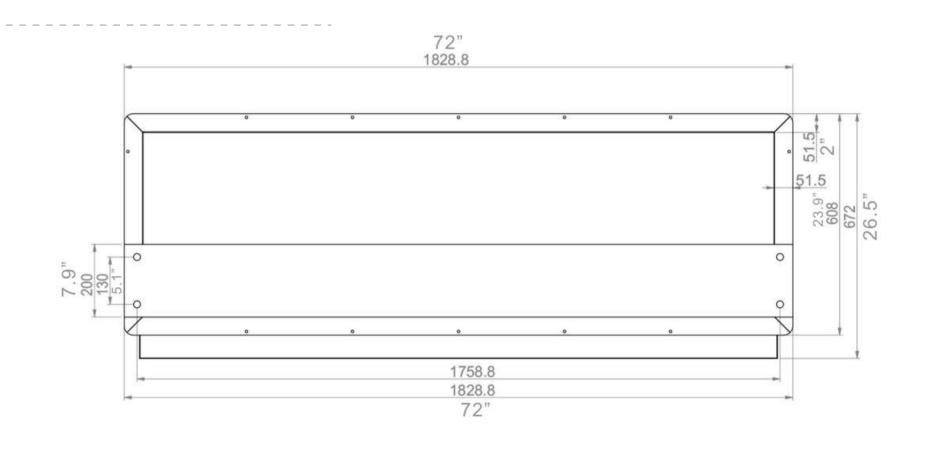
48" Burner

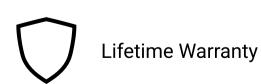
**Fuel Type** 

Bio Ethanol Fuel

**Other** 

- Double Walled Design
- Fully Insulated
- 304 Stainless Steel Firebox Construction





## FOR MORE INFORMATION PLEASE REFERENCE THE CLEARANCE & INSTALLATION MANUAL

\*Dimensions may vary by 2% (plus or minus) due to material attributes. Template not provided. The Bio Flame recommends using the actual fireplace or burner model when making final cut out

